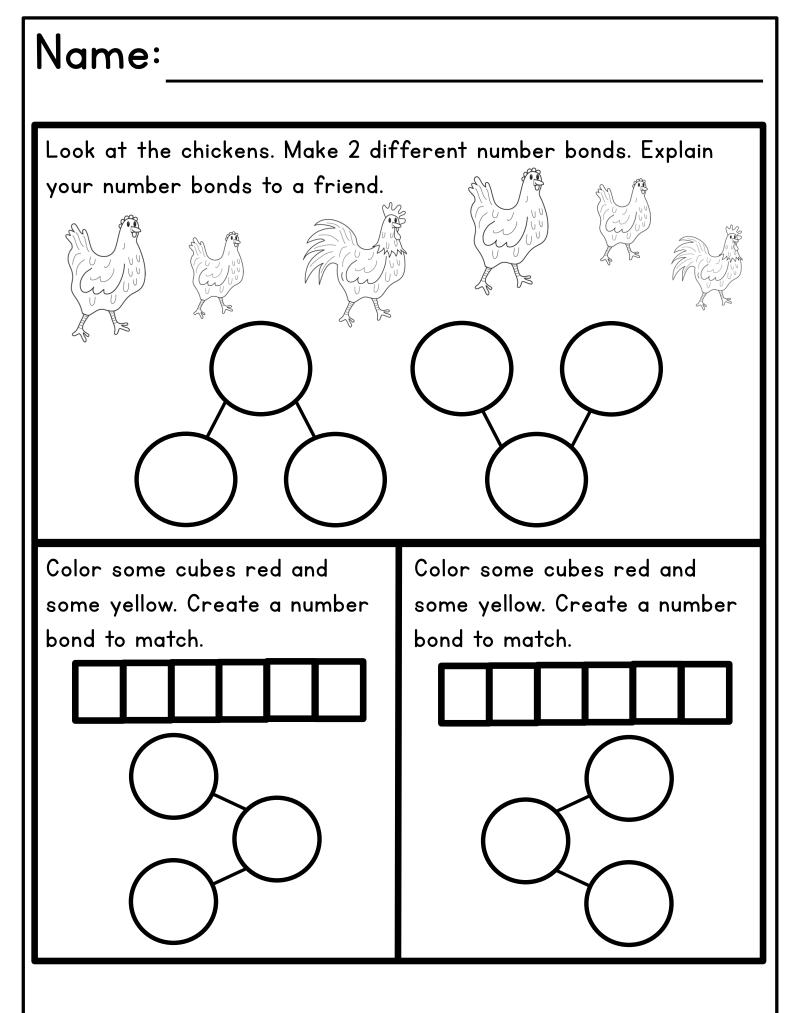
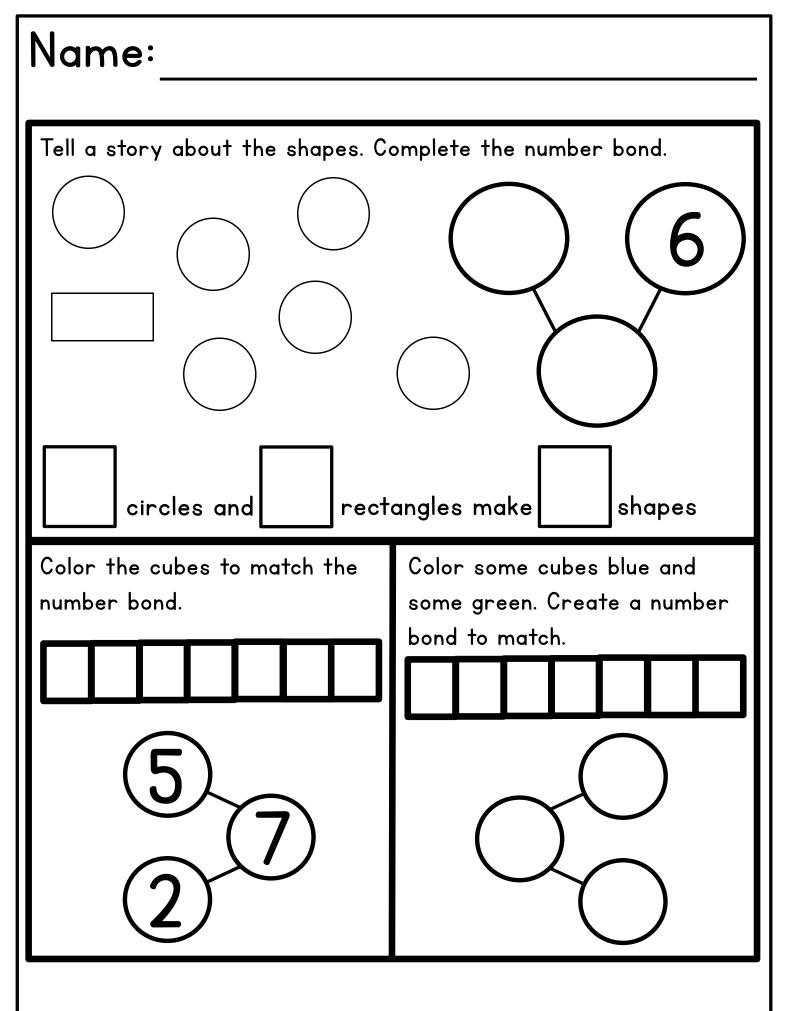
Name:	
Tell a math story. Complete the number	er bond.
	4)
Create a math story that matches th	e number bond.
	(3)
Create a math story. Draw a picture o	and fill in the number bond
to match your story.	

Name:		
Draw a line to match each cube s	tick to a number	bond.
		(5) (3) (2)
		3 4
		( <del>1</del> ) ( <del>1</del> ) ( <u>5</u> )
		2 4 2
ENY K Module 4 Lesson 6 Problem Set		Little Learning Tree







Name:		_
Fill in the number b	ond to match the dice	
Draw some dots on Complete the number	the other dice to maker bond.	ke 8 in all.
		8
Draw some dots on number bond.	each dice. Draw 8 dot	s in all. Fill in the

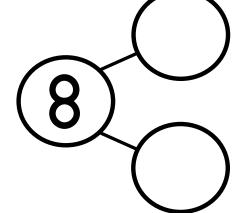
## Name:

Draw a line to make 2 groups of dots. Fill in each number bond.

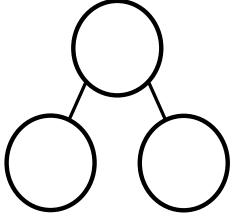









000000



## Name:

Fill in each number bond to match.



Name:
Color some of the kites red and some yellow. Fill in the number bond.  6 is and
Color some of the kites green and some blue. Fill in the number bond.  is and
Color some of the kites green and some yellow. Fill in the number bond.  is and